WFM Amber LED Series

LED Medium Full Cut Off Wall Pack Amber



WFM Amber LED Series

SPECIFICATIONS

- Die Cast Aluminum Housing
- Tempered Clear Flat Glass Lens
- Full Cut Off Front Frame
- Bronze Powder Coat Finish, Optional Custom Color
- CRI LED Aluminum Substrate Board
- Universal Volt LED Driver 120-277V
- Monochromatic Amber LED Light
- Turtle Friendly, LEDs Operates Between 585 Nanometers and 595 Nanometers
- Stainless Steel Hardware
- Skylight Friendly
- Optional Emergency Battery
- Optional Surge Protection
- Optional Dimming
- Optional Photocell
- Optional Wire Guard or Vandal Guard

APPLICATIONS

- General Area, Facade Lighting, Entry Lighting
- Platforms, Walkways, Parking, Tunnels
- Schools and Universities
- Commericial, Warehouse, Industrial Facilities

FI FCTRICAL

- 120-277V; 50/60Hz
- 36 Watts; 4,343 Hi-Lumens
- 37 Watts; 1,279 Lumens

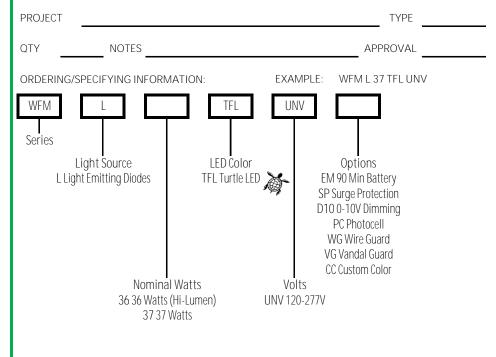
INSTALLATION

• Mounts Over Recessed Box or with Surface Conduit

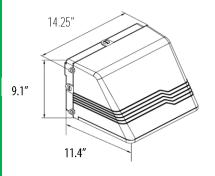
CERTIFICATIONS/LISTINGS

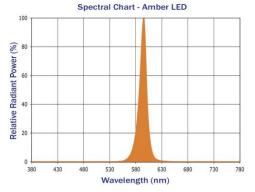
- CSA Listed
- IP65
- · Listed for Wet Locations





SPECIFICATIONS





OPTIONS/ACCESSORIES





WG Wire Guard

VG Vandal Guard



Specifications Subject to Change